

0

0

Albuquerque Police Department Crime Trends In Abuquerque Police Department

Analysis of NIBRS Group A Crimes 2018-2021

Prepared By: Deputy Chief J.J. Griego Management Services and Support Bureau Albuquerque Police Department Albuquerque, New Mexico March 9, 2022

ONE ALBUQUE RQUE

0

0

-

Introduction & Data Disclaimers

In 2018, the Albuquerque Police Department (APD) began reporting its annual crime statistics using the Federal Bureau Of Investigation's National Incident-Based Reporting System (NIBRS). NIBRS is the most current national framework for reporting crime and replaces the FBI's Summary Reporting System (SRS). This change is important because, compared to SRS, NIBRS provides more comprehensive and detailed information about crimes against person, crimes against property and crimes against society occurring in law enforcement jurisdictions across the county.

The data in this report is based on the official data that APD sends to the FBI. But it is important to note that the numbers in this report differ slightly from the numbers published in the FBI reports. This is because APD sends NIBRS data to the FBI on a regular basis and this data is based on the reports available at that point in time. The APD's crime data system is dynamic and additional information may be added or refined after the data are sent to the FBI. Although the FBI updates its data bases regularly, it does not update published reports.

The data in this report were obtained from APD's Tiburon RMS computer system on Aug. 16, 2021. Crime statistics in future reports will differ somewhat from these statistics because this report is also based on a fixed point in time.

Finally, the numbers in this report can't convey the damage that crime causes to its victims and to the community. Nor can the numbers convey the courage and dedication of the men and women of the Albuquerque Police Department who do their best to keep our city safe.

FBI National Incident-Based Reporting System Group A Crimes (Current Reporting Framework)

Crimes Against Persons
Assault Offenses
Homicide Offenses
Human Trafficking Offenses
Kidnapping/Abduction
Sex Offenses
Crimes Against Property
Arson
Bribery
Burglary/Breaking & Entering
Counterfeiting/Forgery
Destruction/Damage/Vandalism of Property
Embezzlement
Extortion/Blackmail
Fraud Offenses
Larceny/Theft Offenses
Motor Vehicle Theft
Robbery
Stolen Property Offenses
Crimes Against Society
Animal Cruelty
Drug/Narcotic Offenses
Drug/Narcotic Violations
Drug Equipment Violations
Gambling Offenses
Betting/Wagering
Operating/Promoting/Assisting Gambling
Gambling Equipment Violations
Sports Tampering
Pornography/Obscene Material
Prostitution Offenses
Prostitution
Assisting or Promoting Prostitution
Purchasing Prostitution
Weapon Law Violations

How The FBI NIBRS and SRS **Reporting Requirements Differ**

Part 1: Violen
Murder and n
Rape
Robbery
Aggravated as
Part 1: Proper
Burglary
Larceny-theft
Motor vehicle
Arson

Please note that many of the NIBRS crime category labels say "offenses." These categories include subcategories which are detailed in the following slides.

FBI Uniform Crime Reports Part 1 Crimes (Old Reporting Framework)

t Crimes

nonnegligent manslaughter

ssault

rty Crimes

e theft



0

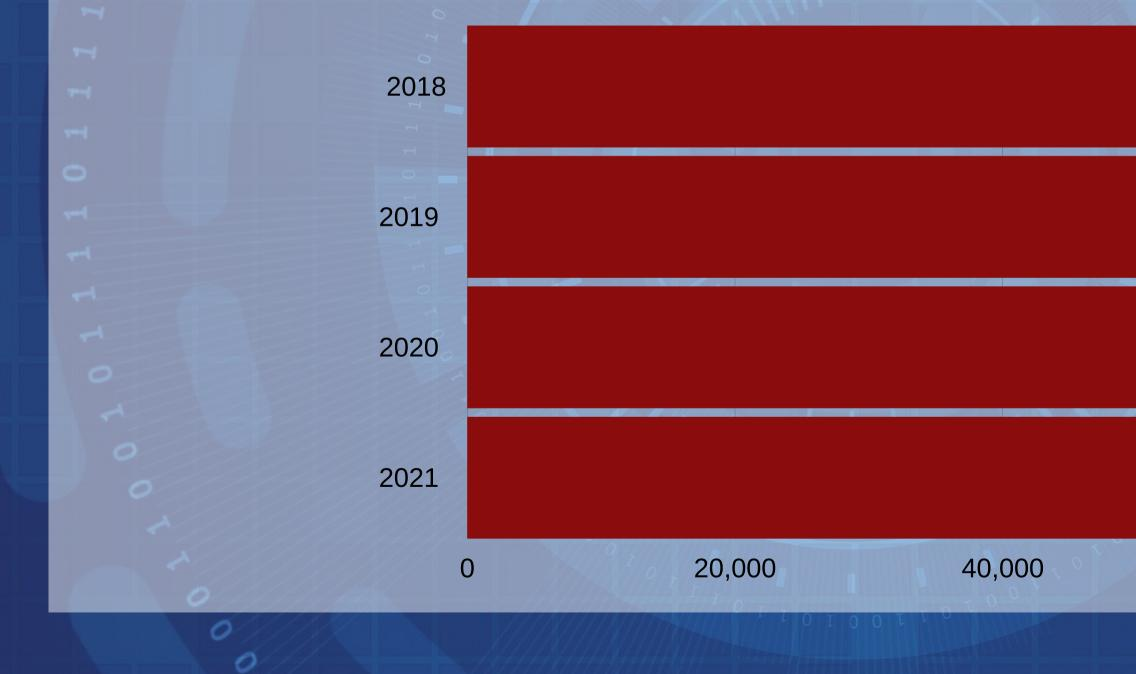
0

0

0

Abuquerque Police Department Valas 2018-2021

NIBRS Group A Crimes By Year



75,538

70,223

65,503

66,066

60,000

80,000

0



0

0

0

0

Abuquerque Police Department Y Baba 2018-2021

NIBRS GROUP A Contract of the second second



2018-2021 NIBRS Group A Crimes Against Property Summary

 \frown

 \circ

		Lines mount y			
	Crimes Against Property	2018	2019	2020	2021
	Motor Vehicle Theft	6,896	5,690	5,213	5,520
> 	Larceny/Theft Offenses	23,581	21,793	19,142	17,896
	Burglary/Breaking & Entering	6,472	5,843	5,112	4,827
	Destruction/Damage/Vandalism	11,292	10,131	10,010	8,994
	Fraud	4,816	4,429	3,963	6,359
	Robbery	1,997	1,752	1,454	1,877
	Stolen Property	902	649	596	508



0

0

0

0

Albuquerque Police Department Year 2018-2021

NIBRS Group A Crimes By Person 0



2018-2021 NIBRS Group A Crimes Against Person Summary

Crimes Against Person	2018	2019	2020	2021
Agg Assault	5,179	5,397	5,635	5,904
Intimidation	373	425	393	470
Simple Assault	7,599	7,522	7,821	6,989
Justifiable Homicide	16	6	6	10
Murder Non-Negligent	69	80	76	116
Negligent Manslaughter	3	8	2	0
Kidnapping/Abduction	575	577	543	516
Sex Offenses	1,026	951	775	895

 \mathbf{O}



0

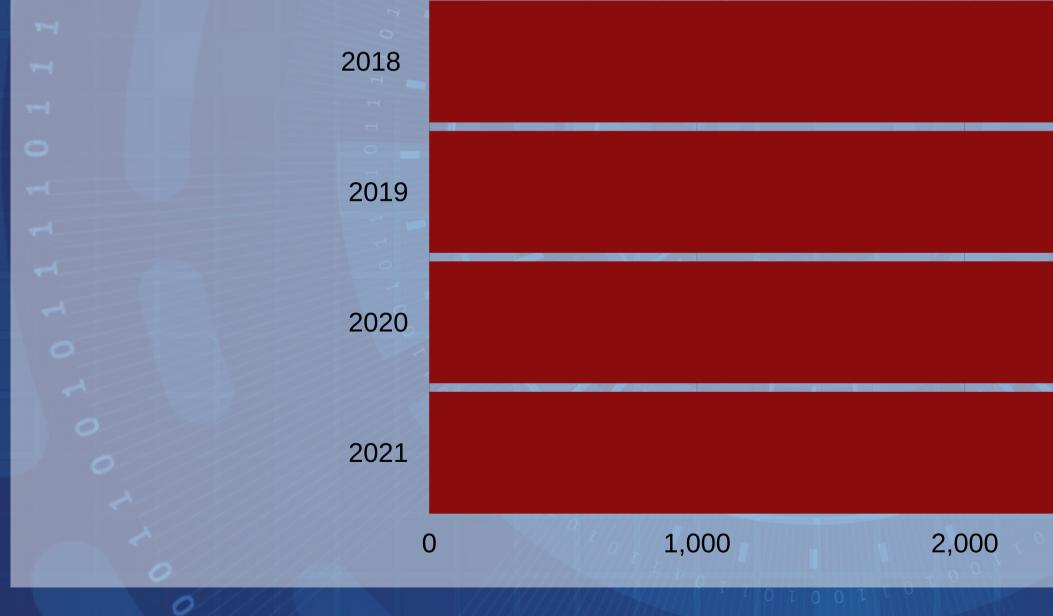
0

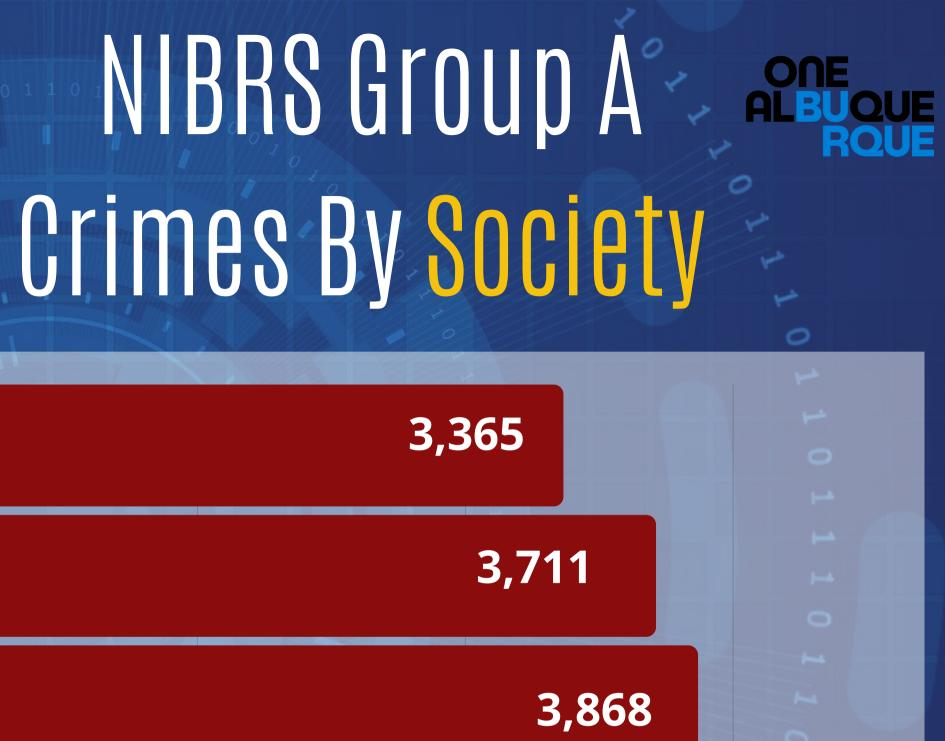
0

0

0

Albuquerque Police Department Year 2018-2021





3,910

3,000

4,000

0

2018-2021 NIBRS Group A Crimes Against Society Summary

Crimes Against Society	2018	2019	2020	2021
Drug/Narcotics Offenses	2,515	2,796	2,535	1,879
Weapons Law Violations	596	709	1,142	1,896
Pornography/Obsene Material	71	63	102	80
Prostitution Offenses	130	70	57	21
Animal Cruelty	11	32	31	34



0

0

0

0

Albuquerque Police Department Year 2021

NIBRS Group A Crimes By Category



46,391

40,000

50,000



0

0

Albuquerque Police Department VGAT 2021

Crimes Against Property

Crimes Against Property

Motor Vehicle Theft

Larceny/Theft Offenses

Burglary/Breaking & Entering

Destruction/Damage/Vandalism

Fraud

Robbery

Stolen Property



46,391
5,520
17,896
4,827
8,994
6,359
1,877
508



0

0

0

Albuquerque Police Department

Year 2021

Crimes Against A Person

Crimes Against Person Agg Assault Intimidation Simple Assault Justifiable Homicide Murder Non-Negligent **Negligent Manslaughter** Kidnapping/Abduction Sex Offenses

15,765
5,904
470
6,989
10
116
0
516
895





0

0

Albuquerque Police Department

Year 2021

Crimes Against Society

Crimes Against Society

Drug/Narcotics Offenses

Weapons Law Violations

Pornography/Obsene Material

Prostitution Offenses

Animal Cruelty



3,910
1,879
1,896
80
21
34